COMBi-WR4

Pedestrian Reach Stacker

The first purpose built 4-way pedestrian reach stacker combining multi-directional travel, innovative features and effortless operation.







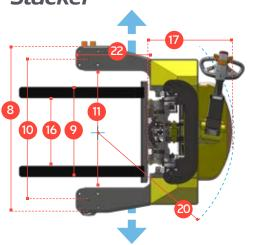


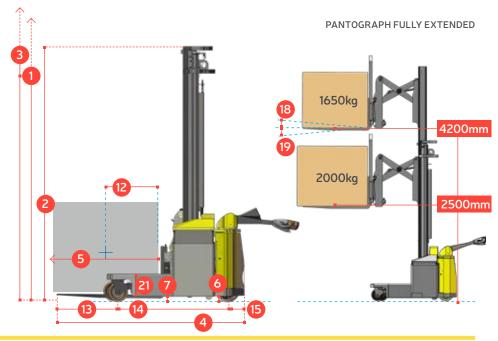
COMBILIFT





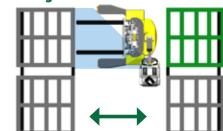






REF.	DESCRIPTION	STD.	OP.	ΓΙΟΝΑL
1a	Standard Lift Height	3000 mm	4200 mm	4900 mm
1b	Free Lift Height	900 mm	1500 mm	1850 mm
2	Height Mast Closed	2100 mm	2700 mm	3050 mm
3	Max. (Mast Raised)	4200 mm	5400 mm	6100 mm
4	Overall Length	2125 mm		
5	Fork Travel	590 mm		
6	Ground Clearance Under Mast	80 mm		
7	Ground Clearance to Centre of Wheelbase	50 mm		
8	Width	1512 mm		
9	Outside Spread of Fork Arms	815 mm		
10	Track Front	1292 mm		
11	Frame Opening	1058 mm		
12	Load Centre Distance	600 mm		
13	Overhang Front	655 mm		
14	Wheelbase	1220 mm		
15	Overhang Back	175 mm		
16	Fork Side Shift	80 mm Left / 80 mm Right		
17	Length from Face of Fork	1055 mm		
18	Fork Backward Tilt	3°		
19	Fork Forward Tilt	3°		
20	Minimum Outside Radius	1350 mm		
21	Leg Height	282 mm		
22	Leg Length	455 mm		
Α	Capacity	2000kg @ 2500mm Lift		
В	Unladen Weight	2850 kg	2950 kg	3050 kg
C	Maximum Ground Speed	6 km/h		
D	Gradeability	5 %		
E	Battery Capacity	24V / 420 Ah		
F	Fork Section	40mm x 100mm x 1070mm		
G	Front Tyre x 4 (Polyurethane)	OD 200mm / Width 50mm		
Н	Rear Tyre (Vulkollan)	OD 250mm / Width 75mm		
- 1	Standard Colour	Yellow & Grey		
J	AC Electric Traction Motor	24 V / 2.5 kW		
K	AC Electric Pump Motor	24 V / 5 kW		

Using Combi-WR4

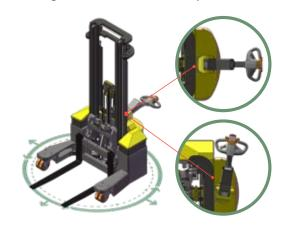


Standing to the side of the stacker eliminates the risk of being trapped or crushed whilst allowing the Combi-WR to operate in very narrow aisles.

International Application No. PCT/ EP2012/067238 Multi Position Tiller; GB Patent No. 2531778; International Patent Application No. PCT/EP2015/074906.

Superior safety with Combilift's patented Multi-Position Tiller Arm

The tiller can be turned to the left or right to allow the operator to remain at the side. This enables full visibility of the load and forks, while maintaining full steering control, providing greater awareness of the surroundings for enhanced overall safety.



Features Include:

- Pantograph
- Power Steering
- AC Motor Technology
- 1200mm High Load Back Rest
- · Rear Wheel Drive
- · 80/80mm Side Shift
- Patented Multi-Position Tiller Arm

Distributed by:

COMBILIFT HAS A POLICY OF CONTINUOUS PRODUCT DEVELOPMENT AND RESERVES THE RIGHT TO ALTER SPECIFICATIONS WITHOUT PRIOR NOTICE. SPECIFICATIONS AND/OR DIMENSIONS MAY VARY FROM THOSE ILLUSTRATED IN SOME COUNTRIES.